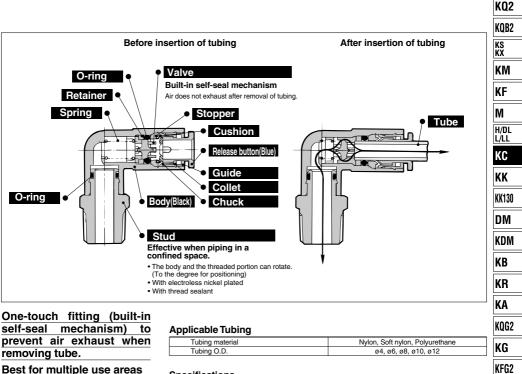
Self-seal Fittings





when pressure cannot be shut down.

10 types are available.

Electroless nickel plated for copper-free applications.

Sealant is standard.



Specifications

opoonnounomo			
Fluid		Air	MS
Maximum opera	ting pressure	1 MPa	
Proof pressure		3 MPa	VVA
Ambient and flu	id temperature	-5 to 60°C (No freezing)	KKA
Thread	Mounting section	JIS B 0203 (Taper thread for piping) JIS B 0205 (Metric fine thread)	KP
	Nut section	JIS B 0205 (Metric fine thread)	1
Seal on the thre	ads (Standard)	With thread seal	LO
Copper-free (Sta	andard)	Brass parts are all electroless nickel plated	

Principal Parts Material

SMC

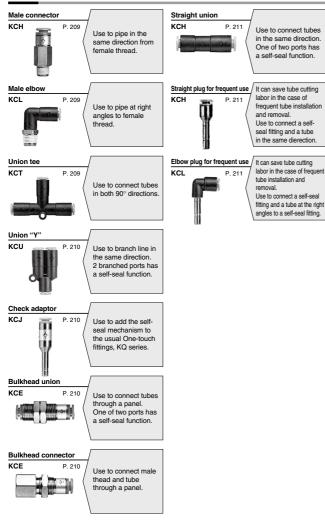
Body	C3604, PBT
Stud	C3604 (Thread portion)
Chuck, Spring	Stainless steel 304
Guide	Stainless steel 304, PBT
Collet, Release button	POM
Valve, Retainer	POM
Stopper	C3604, POM
Seal, O-ring	NBR
Gasket	Stainless steel 304, NBR

MQR

T IDK

KC Series

Model

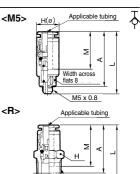


Male Connector: KCH

<M5>



Applicable tubing O.D. (mm)	Connection thread R M	Model	H (width across flats)	L	A *	м	Effectiv (mi		Weight (g)
. ,	M5 x 0.8	KCH04-M5	9.8	30.8	27.3		2.1	2.1	
4	1/8	KCH04-01S	10	26.1	22.1	18	2.6	2.6	8
	M5 x 0.8	KCH06-M5	11.8	32.4	28.9	19.5	2.4	2.4	10
6	1/8	KCH06-01S	12	37.4	33.4	19	6.8	6.8	16
	1/4	KCH06-02S	14	28.9	22.9	19	0.0	0.0	14
	1/8	KCH08-01S	14	42.4	38.4				20
8	1/4	KCH08-02S	14	45.7	39.7	21.5	16.2	16.2 13.1	
	3/8	KCH08-03S	17	34	27.5				25
10	1/4	KCH10-02S	17	50.5	44.5	24	25.6	20.4	34
10	3/8	KCH10-03S	17	51.5	45	24	25.0	20.4	43
12	3/8	KCH12-03S	19	54.2	47.7	25.5	35.4	30.4	48
12	1/2	KCH12-04S	22	41.6	33.6	20.0	55.4	50.4	41
		*	Referen	ce dim	ension	s after	R threa	ad insta	llation.



Connection thread (With sealant)

KQ2

KQB2

KS KX

КΜ

KF

M H/DL

L/LL

KC

KK

KK130

DM

KDM KB KR

KA

KQG2 KG

Male Elbow: KCL Applicable Connection thread



Applicable tubing O.D. (mm)	Connection thread R M	Model	H (width across flats)	Note) Ø D1	ø D2	L1	L2	A *	м	Effectiv (mi Nylon	m²)	Weight (g)	
4	M5 x 0.8	KCL04-M5	8	10.4	8	25.3	16.7	18.4	18	1.9	1.9	6	Applicable tubing
4	1⁄8	KCL04-01S	10	10.4	10	20.3	22.1	24.2	10	2.3	2.3	11	
	M5 x 0.8	KCL06-M5	8		8	26.8	17.4	20.3	19.5	2.2	2.2	7	м.
6	1⁄8	KCL06-01S	12	12.8	12	28	24.2	27.5	19	6.2	6.0	13	
	1⁄4	KCL06-02S	14		12	20	28.6	29.5	19	0.2	6.2	21	
	1⁄8	KCL08-01S	14				26.2	30.7				16	
8	1⁄4	KCL08-02S	14	15.2	14	34.1	30.6	32.7	21.5	13.0	.0 10.5	24	
	3/8	KCL08-03S	17				30	34.2				37	
10	1⁄4	KCL10-02S	17	18.5	17	38	33.4	37.2	24	19.5	16.5	29	<u>- \ </u>
10	3/8	KCL10-03S	17	10.5	17	30	34.8	38.7	24	19.5	16.5	38	Connection thread
12	3/8	KCL12-03S	22	00.0	20.9	40.7	39.2	44.3	25.5	04.0	04.0	63	(With sealant)
12	1/2	KCL12-04S	22	20.9	20.9 40	40.7	42.3	45.7	20.5	5 24.8	24.8 21.3	81	(min oodiani)

* Reference dimensions after R thread installation. Note) øD1: Max. diameter

Union Tee: KCT

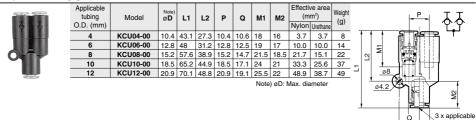


							U 1	100.10
Weight	/e area m²)		м	LQ	Note) Ø D L	Model	Applicable tubing	
(g)	Urethane	Nylon					O.D. (mm)	态
8	2.8	2.8	18	28.6 5.3	10.4 28	KCT04-00	4	
15	7.6	7.6	19	32.7 6.1	12.8 32	KCT06-00	6	
23	11.1	13.7	21.5	39.2 7.1		KCT08-00	8	A PACKAGE AND A REAL
39	19.0	21.1	24	45.5 7.9	18.5 45	KCT10-00	10	
52	24.3			19.2 8.6	20.9 49	KCT12-00	12	
iameter	: Max. di	Note) øD	1					
Ģ								
Weight (g) 8 15 23 39 52 iameter	m ²) Urethane 2.8 7.6 11.1 19.0 24.3	(m Nylon 2.8 7.6 13.7 21.1	18 19 21.5 24 25.5	3 1 1 9	.6 5. .7 6. .2 7. .5 7.	ØD L Q 10.4 28.6 5.3 12.8 32.7 6. 15.2 39.2 7. 18.5 45.5 7.3	Model pD L G KCT04-00 10.4 28.6 5. KCT06-00 12.8 32.7 6. KCT08-00 15.2 39.2 7. KCT10-00 18.5 45.5 7.	Applicable tubing O.D. (mm) Model Note) ØD L Q 4 KCT04-00 10.4 28.6 5 6 KCT06-00 12.8 32.7 6. 8 KCT08-00 15.2 39.2 7. 10 KCT10-00 18.5 45.5 7.

Click here for applicable color caps.

KC Series

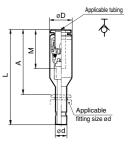
Union "Y": KCU



Check Adaptor: KCJ

ñ	
る	
11	
W	

Applicable tubing	Model	Applicable fitting size		L	A	м	Effectiv (mr		Weight (g)
O.D. (mm)		ød					Nylon	Urethane	(9)
4	KCJ04-99	4	9.8	49.5	33.5	18	2.6	2.6	9
6	KCJ06-99	6	11.8	54	37	19	6.8	6.8	13 20 33
8	KCJ08-99	8	14	61	42.5	21.5	16.2	13.1	
10	KCJ10-99	10	17	70.4	49.4	24	25.6	20.4	
12	KCJ12-99	12	19	74.4	52.4	25.5	35.4	30.4	43
						Note) o	D: Max.	diameter	



øD

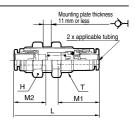
tubing

Connecting products with metal rods

Products with metal rods cannot be connected to Series KQ2 One-touch fittings. If connected, the metal rod cannot be retained by the chuck of the One-touch fitting and products with metal rods may project during pressurization, causing serious personal injury or accident.

Bulkhead Union: KCE

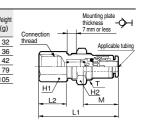
	Applicable tubing O.D. (mm)	Model	т (М)	H (width across flats)	L	Mounting hole	M1	M2	Effectiv (mr Nylon	m²)	Weight
NU DOUDING MELE	4	KCE04-00	M12 x 1	14	42	13	18	16	2.6	2.6	21
ur (minga->+k	6	KCE06-00	M14 x 1	17	45.5	15	19	17	6.8	6.8	30
AND ADDRESS OF A	8	KCE08-00	M16 x 1	19	52.5	17	21.5	18.5	16.2	13.1	39
	10	KCE10-00	M20 x 1	24	59.5	21	24	21	25.6	20.4	84
	12	KCE12-00	M22 x 1	27	63.2	23	25.5	22	35.4	30.4	115



Bulkhead Connector: KCE



Applicable tubing O.D. (mm)	Connection thread RC	Model	т (М)	(width across flats)	H2 (width across flats)	L1	L2	Mounting hole	м	Effectiv (m Nylon	,	Weight
4	1⁄4	KCE04-02	M12 x 1	17	14	40.5	14.7	13	18	2.6	2.6	32
6	1⁄4	KCE06-02	M14 x 1	17	17	42.7	14.7	15	19	6.8	6.8	36
8	3⁄8	KCE08-03	M16 x 1	19	19	49.4	15	17	21.5	16.2	13.1	42
10	3⁄8	KCE10-03	M20 x 1	22	24	53.9	14.2	21	24	25.6	20.4	79
12	3⁄8	KCE12-03	M22 x 1	24	27	56.1	13.7	23	25.5	35.4	30.4	105



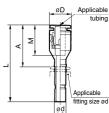
Click here for applicable color caps.



Straight Union: KCH



Applicable tubing O.D. (mm)	Model	Applicable fitting size ø d	Note) Ø D	L	A	М	(m	ve area m²) Urethane	Weight (g)
4	KCH04-99	4	9.8	40.6	22.6	16	5.6	4	5
6	KCH06-99	6	11.8	43.1	24.1	17	13.1	10.4	8
8	KCH08-99	8	14	46.7	25.2	18.5	26.1	18.0	11
10	KCH10-99	10	17	52.6	28.6	21	41.5	29.5	18
12	KCH12-99	12	19	54.9	29.4	22	58.3	46.1	24
					Ν	lote) ø	D: Max. o	diameter	



KF

М

H/DL L/LL

KK

KK130

DM

KDM

KB

KR

KA

KQG2

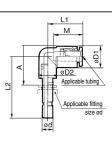
KG KFG2 MS KKA

KP LQ MQR T IDK

Elbow Plug for Frequent Use: KCL

-	Applicable		Applicable	Note)	Note)					Effectiv	ve area	Weight
the second second	tubing O.D. (mm)	Model	fitting size ø d	øD1		L1	L2	A	м	(11)	m²) Urethane	(a)
	4	KCL04-99	4	10.4	10	18	34.3	22.6	16	4.2	4.2	7
	6	KCL06-99	6	12.8	10	20	36.5	24.1	17	11.4	9.0	8
	8	KCL08-99	8	15.2	12	23	40.3	25.2	18.5	21.6	14.9	12
	10	KCL10-99	10	18.5	17	26.5	44.3	28.6	21	35.2	25.0	25
	12	KCL12-99	12	20.9	17	28.5	46.8	29.4	22	50.2	39.7	30
									DO 14			

Note) øD1, øD2: Max. diameter



Click here for applicable color caps.





KC Series/Specific Product Precautions

Be sure to read this before handling the products. Refer to back page 50 for Safety Instructions and pages 13 to 17 for Fittings and Tubing Precautions.

No. of Insertions and Removals from Self-seal Fittings

- 1. The number of insertions and removals as a rough guide is as follows.

 - Metal stem 1000 times

Self-seal fittings that have once been attached to connecting plugs cannot be used for tube connection.

It cannot be secured and the fittings will be lurched.

Installation of Self-seal Fittings

▲Caution

 The fitting should be installed (installation of R thread portion) by screwing with a spanner at the hexagonal portion of the body. The position of spanner should be a root as close as possible to R thread.

Hex. across flats may be deformed, if using an improper wrench for hex. across flats.

Tightening the Thread Portion of an M5 Size Fittings

≜Caution

1. First, tighten it by hand, then give it an additional 1/6 turn with the wrench.

Excessive tightening may damage the threaded portion or deform the gasket to cause air leakage. Insufficient tightening may leave the thread loosened or cause air leakage.

Mounting/Piping

Caution

1. When mounting tubes, resin plugs, reducers, etc., do not press the release button. This may cause those parts to come off.

In particular, be aware that when products, such as plug-in elbows or reducers, etc. are mounted, the release button of the fitting on the connection side may be pressed easily due to product handling during piping work.

Distinction of Plug and Applicable Fittings

Caution

- 1. The applicable fitting should be chosen depending on the type of plug.
- Check Adaptor

How to use: Use it for addition of self-seal mechanism to a standard One-touch fitting. Self-seal fittings with check adaptor are not available. It causes air leakage.

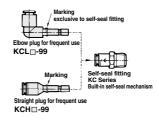


 Elbow plug for frequent use, straight plug for frequent use. How to use: For use in the case of frequent tube installation and removal, tube cutting labor can be saved.

These plugs cannot be connected to One-touch fittings other than self-seal fittings KC series.

If connected, the metal rod cannot be retained by the chuck of the One-touch fitting and elbow plug for frequent use/straight plug for frequent use may project during pressurization, causing serious personal injury or accident.

Note the exclusive marking for self-seal fittings before use.



2. Connecting products with metal rods

Products with metal rods cannot be connected to KQ2 series One-touch fittings.

If connected, the metal rod cannot be retained by the chuck of the One-touch fitting and products with metal rods may project during pressurization, causing serious personal injury or accident.

After attaching products with attached metal rods, to the One-touch fitting, do not use tubes, resin plugs, or reducers, etc. This may cause releasing.

For details about One-touch fittings that can connect KCJ model, contact SMC.

Tube Insertion and Removal under Pressurized Condition

▲Caution

 When inserting/removing the tubing is difficult under a pressurized condition, it should be inserted or removed by lowering the pressure or after fully exhausting.

